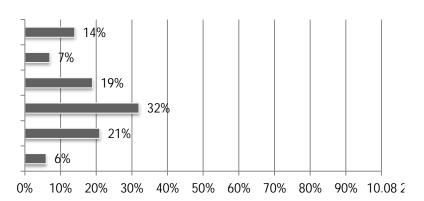


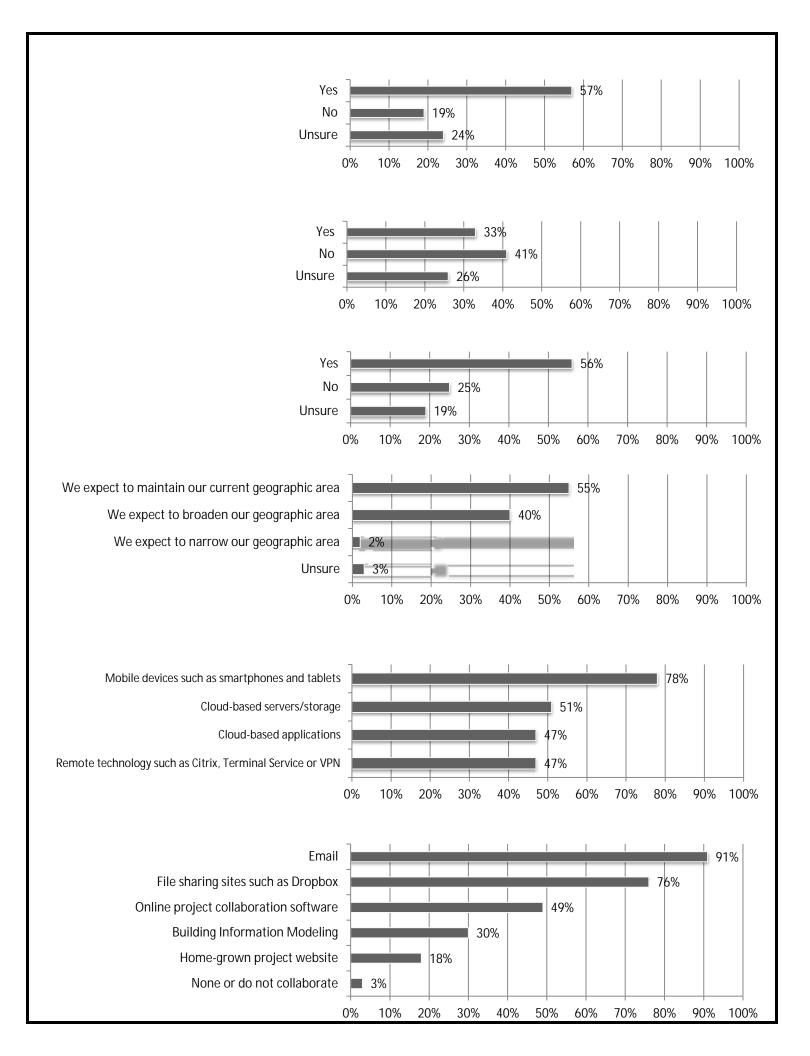


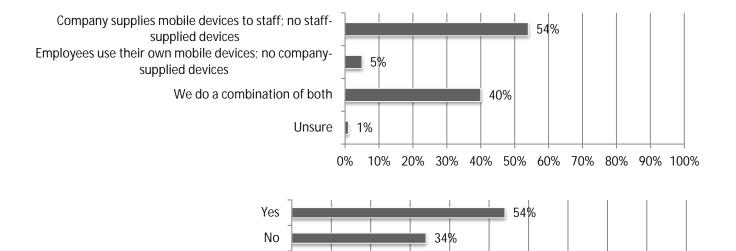
Total responses: 1281. Responses varied for some questions. Percentages are based on responses to each question and may not sum to 100 due to rounding.

Market	Higher	Lower	Same	Net*
All projects	46%	9%	45%	36%
Hospital	36%	13%	51%	23%
Retail, Warehouse, Lodging	34%	11%	54%	23%
Private Office	34%	14%	52%	20%
Manufacturing	31%	13%	56%	18%
Highway	31%	17%	52%	15%
Public Building	29%	14%	57%	15%
Higher Education	29%	14%	56%	14%
K-12 School	30%	15%	55%	14%
Water/Sewer	28%	14%	58%	14%
Multifamily Residential	30%	19%	51%	11%
Other Transportation (e.g., transit, rail, airport)	26%	15%	59%	11%
Power	25%	15%	61%	10%
Federal (e.g., VA, GSA, USACE, NAVFAC)	25%	18%	57%	7%

^{*} Net







12%

20%

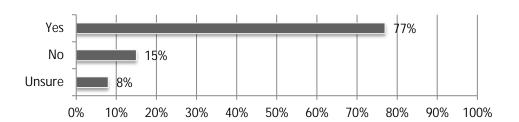
30%

40%

10%

Unsure

0%



50%

60%

70%

80%

90%

100%

